

WARREN CITY SCHOOLS REPORT CARD 2018-19



District Overview

Districts and schools report information for the Ohio School Report Cards on specific marks of performance, called measures, within broad categories called components. They receive grades for up to ten measures and six components.

District Details

View Schools

Financial Data

Print

Click here to go to the district's profile page.

By clicking this link you will leave the Ohio Department of Education's website, and the Department is not responsible for any external site's content.

Achievement

The Achievement Component represents whether student performance on state tests met established thresholds and how well students performed on tests overall. A new indicator measures chronic absenteeism.



View More Data

Gifted Data

Progress

The Progress component looks closely at the growth that all students are making based on their past performances.



View More Data

Gap Closing

The Gap Closing component shows how well schools are meeting the performance expectations for our most vulnerable students in English language arts, math, graduation and English language proficiency.



View More Data

Graduation Rate

The Graduation Rate component looks at the percent of students who are successfully finishing high school with a diploma in four or five years.



View More Data

Improving At-Risk K-3 Readers

This component looks at how successful the school is at improving at-risk K-3 readers.



View More Data

Prepared for Success

Whether training in a technical field or preparing for work or college, the Prepared for Success component looks at how well prepared Ohio's students are for all future opportunities.



View More Data

Warren City Schools' improvement efforts continue to move the needle in many areas.

These improvements have led to a decrease in the level of focused attention from State Support

Team Region 5.



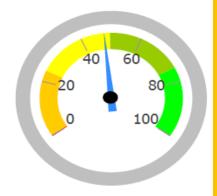
One of the primary focuses of the SST is to provide high levels of support to schools and districts with an overall grade of F. With Warren's overall performance at each school and at the district level, SST will provide services, but on a more limited basis.

Michelle Moore, M. Ed., pHCLE
Director of State Support Team Region 5

GRADE

C

K-3 Literacy

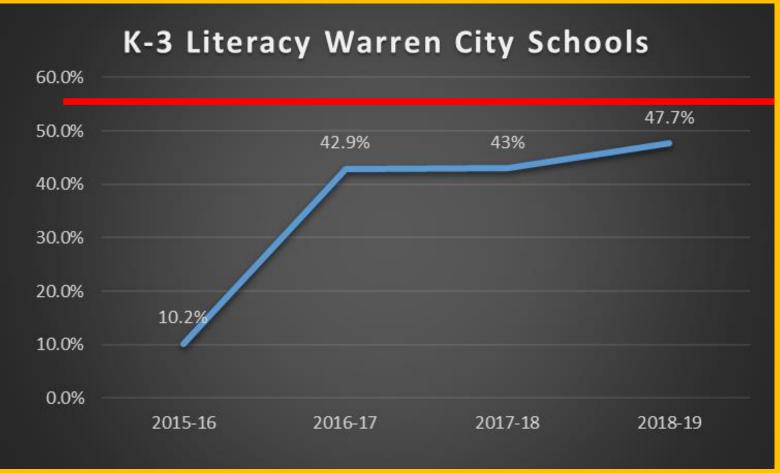


47.7%

184 out of 386

```
A = 78.0% - 100%
B = 55.9% - 77.9%
C = 33.8% - 55.8%
D = 11.7% - 33.7%
F = <= 11.6%
```

2019 K-3 Literacy Data for Warren City



55.9% B

WARREN CITY GRADUATION RATE 2019

Ohio School Report Cards



Graduation Rate

The Graduation Rate component looks at the percent of students who are successfully finishing high school with a diploma in four or five years.

4-Year Graduation Rate

The 4-year graduation rate applies to the Class of 2018 who graduated within four years, i.e. students who entered the 9th grade in the fall of 2014 and graduated by the summer of 2018.

© 87.8%

Grade Key

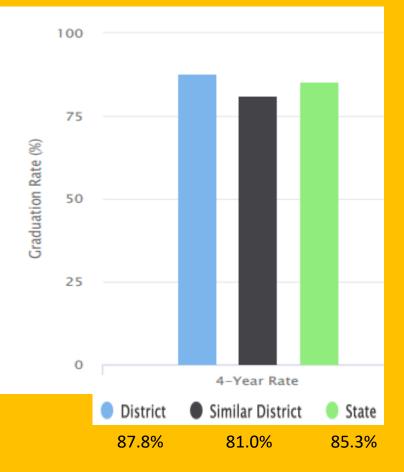
A= 93.0 - 100.0%

D= 79.0 - 83.9%

B= 89.0 - 92.9%

F= 0.0 - 78.9%

C= 84.0 - 88.9%







School Overview

Districts and schools report information for the Ohio School Report Cards on specific marks of performance, called measures, within broad categories called components. They receive grades for up to ten measures and six components.

View District
School Details

Financial Data

Print

Achievement

The Achievement Component represents whether student performance on state tests met established thresholds and how well students performed on tests overall. A new indicator measures chronic absenteeism.



View More Data

Gifted

Progress

The Progress component looks closely at the growth that all students are making based on their past performances.



View More Data

Gap Closing

The Gap Closing component shows how well schools are meeting the performance expectations for our most vulnerable students in English language arts, math, graduation and English language proficiency.



Component Grade

View More Data

Graduation Rate

The Graduation Rate component looks at the percent of students who are successfully finishing high school with a diploma in four or five years.



ent

View More Data

Improving At-Risk K-3 Readers

This component looks at how successful the school is at improving at-risk K-3 readers.



View More Data

Prepared for Success

Whether training in a technical field or preparing for work or college, the Prepared for Success component looks at how well prepared Ohio's students are for all future opportunities.



View More Data

